#### Tattoos



Giovanni's 11th UDLS

#### Body Modifications

Microdermal Implants

Breast Implants Tongue Splitting

Cranial/Foot Binding

Piercings Scarification Neck Rings

#### Body Modifications

Microdermal Implants Breast Implants Tongue Splitting

Cranial/Foot Binding

TATTOOS

Piercings Scarification Neck Rings

### A Brief History

#### Ötzi



#### China

Barbaric practice

Used to mark criminals




# Europe







## Europe




# Great Britain Mid 18th Century

James Cook

Brought back a tattooed native

His crew returned with tattoos



#### Around the world

Spiritual

Caste

Punishment

#### Around the world

Spiritual

Caste

Punishment

Japan

Polynesia

India

Egypt

Persia

North America

1846, Martin Hildebrandt arrives in Boston

1846, Martin Hildebrandt arrives in Boston

1891, Samuel O'Reilly invents the tattoo machine

1846, Martin Hildebrandt arrives in Boston

1891, Samuel O'Reilly invents the tattoo machine

19th century, Tattooed Ladies

1846, Martin Hildebrandt arrives in Boston

1891, Samuel O'Reilly invents the tattoo machine

19th century, Tattooed Ladies

'50s-'60s, started becoming common among general population

1846, Martin Hildebrandt arrives in Boston


1891, Samuel O'Reilly invents the tattoo machine

19th century, Tattooed Ladies

'50s-'60s, started becoming common among general population

2012, 23% women and 19% men have tattoos in the US


### How are they made?

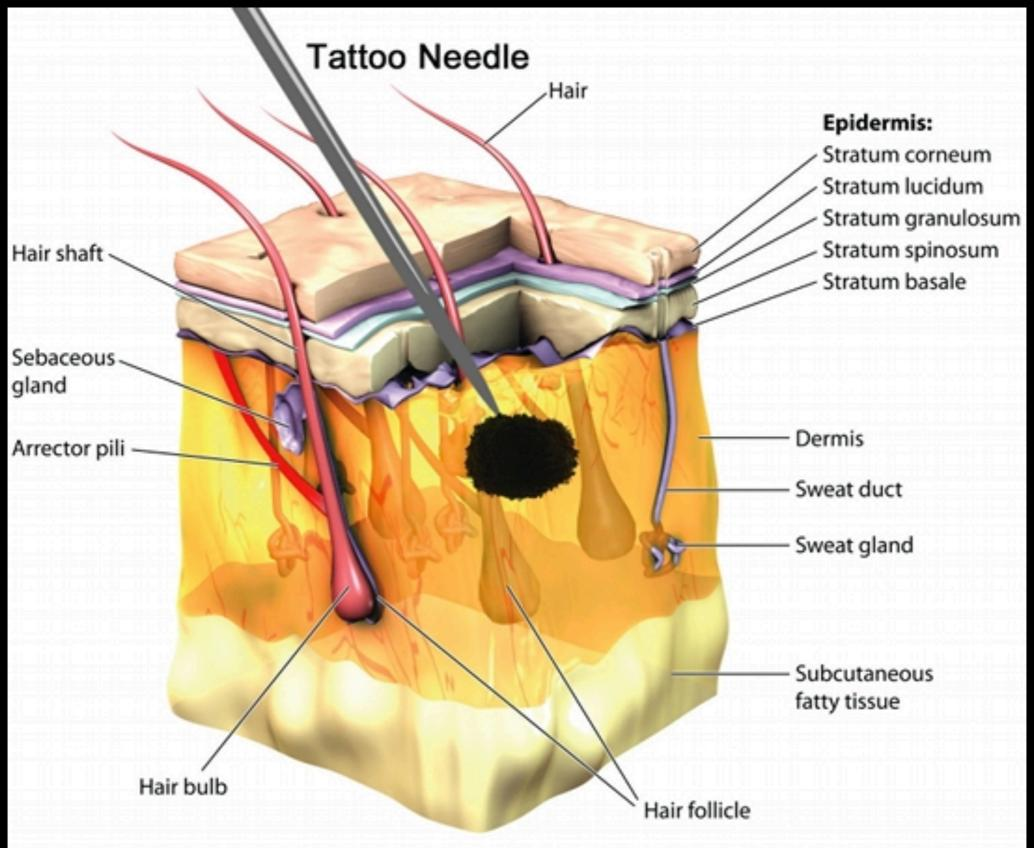


#### Traditional



#### Modern





The tattoo needle must go through several layers of skin before reaching the dermis.



1. Decide that you want a tattoo

- 1. Decide that you want a tattoo
- 2.a Pick a design and a style
- 2.b Pick a shop and an artist

- 1. Decide that you want a tattoo
- 2.a Pick a design and a style
- 2.b Pick a shop and an artist
- 3. (Optional) Consultation

- 1. Decide that you want a tattoo
- 2.a Pick a design and a style
- 2.b Pick a shop and an artist
- 3. (Optional) Consultation
- 4. Pre-Appointment

- 1. Decide that you want a tattoo
- 2.a Pick a design and a style
- 2.b Pick a shop and an artist
- 3. (Optional) Consultation
- 4. Pre-Appointment
- 5. Tattoo time!

- 1. Decide that you want a tattoo
- 2.a Pick a design and a style
- 2.b Pick a shop and an artist
- 3. (Optional) Consultation
- 4. Pre-Appointment
- 5. Tattoo time!
- 6. Healing

#### Tatto Removal



### Questions I get

(Or I expect)

### Will you colour it?

#### Did it hurt?

#### How much did it cost?

### Can I touch it?

# What is it? What does it mean?